Editorial Director: Susan C. Thies Editor: Kathryn Winzenburg Design Director: Randy Messer Cover Design: Michael A. Aspengren Book Design: Deborah Lea Bell

Contributing Designers: Michael A. Aspengren, Tobi Cunningham,

Michelle Glass, Emily Greazel

Reviewers:

Kathryn Black

Language Program Specialist Mesa Public Schools Mesa, Arizona

Cindy Brunswick

Literacy Coordinator Center for School Improvement University of Chicago Chicago, Illinois L. Michelle Johnson, M.Ed.

Education Department Washington College Chestertown, Maryland

Jan Keese

K–12 Reading Facilitator Ankeny Community Schools Ankeny, Iowa

Illustration Credits: Margaret Sanfillippo Lindmark p. 6 (inset illustration); ©perfectionlearning.com pp. 16, 17, 39, 42, 55, 56, 58, 59, 60, 61, 63, 73, 79, 82

Some images Corel Professional Photos; Dynamic Graphics Liquid Library; www.clipart.com; www.digitalstock.com; www.istockphotos.com; www.photos.com

Text ©2006 by Perfection Learning® Corporation.

All rights reserved. No part of this book may be reproduced, stored in a retrieval system, or transmitted in any form or by any means, electronic, mechanical, photocopying, recording, or otherwise, without prior permission of the publisher. Printed in the United States of America.

For information, contact Perfection Learning® Corporation 1000 North Second Avenue, P.O. Box 500 Logan, Iowa 51546-0500

Phone: 1-800-831-4190 Fax: 1-800-543-2745 perfectionlearning.com

ISBN-13: 978-0-7891-6792-7 ISBN-10: 0-7891-6792-1

5 6 7 8 9 10 QW 14 13 12 11 10 09

Table of Contents

Section 1

Un	ait 1: Use Picture Clues
	Lesson 1: Snakes! from Schoolhouse on the Prairie Historical Fiction ● Cynthia Mercati
	Lesson 2: Cardboard Yo-Yo from Tops (and Other Spinning Toys) Directions • Beth Dvergsten Stevens
Un	ait 2: Use Prior Knowledge
	Lesson 3: from Zelda: A Little Brown Bat Narrative Nonfiction • Bonnie Highsmith Taylor 22
	Lesson 4: Nelson: George Washington's Horse from Presidential Pet Tails Narrative Nonfiction • Kathleen M. Muldoon 30
Un	ait 3: Sequence Events
	Lesson 5: The Hat from Days with Frog and Toad Short Story • Arnold Lobel
	Lesson 6: Busy, Buzzy Bee Narrative Nonfiction • Karen Wallace 46
	Review 1: from Dinosaurs Narrative Nonfiction Norman Bilbrough
	Listening Comprehension 1: The Father and His Sons • Fable 64

Section 2

IIn	ait 4: Make P	Predictions
Un	tt 4. Make I	Tedictions
	Lesson 7:	from I Saw You in the Bathtub and Other
		Folk Rhymes
		Folk Rhyme • Alvin Schwartz
	Lesson 8:	from Heroes of Beesville
		Chapter Book Excerpt • Coach John Wooden . 73
Un	ait 5: Think A	About Characters
	Lesson 9: f	rom The Grandma Mix-Up
	ϵ	Chapter Book Excerpt
	•	Emily Arnold McCully 83
	Lesson 10:	from Sagebrush
	•	Historical Fiction • Bonnie Highsmith Taylor 93
	•	22.600.0000 2 vovo.00
Un	it 6: Reread	Passages
	Lesson 11:	Night Senses from Your Big Backyard
		Magazine Article
	•	from Mice at Bat
		Chapter Book Excerpt • Kelly Oechsli 110
		Review 2:
		Baseball Dreams
		Short Story
		Listening Comprehension 2:
		The City Mouse and the Country Mouse
		• Aesop's Fable

Unit 3: Sequence Events

Lesson 5


THURT

from Days with Frog and Toad

• Short Story

Heads Up When you sequence events, you put them in the order they happened. You do this when you retell a story. It is important to keep the events in order. If you don't, the story won't make sense.

This story is about what happens on Toad's birthday. Think about your last birthday. What did you do? Write what you did on the next page. Sequence the events, or put them in the correct order.



Good readers think while they read. One way of thinking while you read is to ask yourself questions. As you read "The Hat," you will notice Think-Along Questions. Stop and answer these questions. Then read on. You may add questions of your own. Also, as you read, circle or highlight words you don't know.



THE HAT

from Days with Frog and Toad by Arnold Lobel

- On Toad's birthday Frog gave him a hat. Toad was delighted.
- 2 "Happy birthday," said Frog.
- Toad put on the hat. It fell down over his eyes.
- 4 "I am sorry," said Frog. "That hat is much too big for you. I will give you something else."
- 5 "No," said Toad. "This hat is your present to me. I like it. I will wear it the way it is."

What do you think will happen next?

- 6 Frog and Toad went for a walk. Toad tripped over a rock. He bumped into a tree. He fell in a hole.
- "Frog," said Toad, "I can't see anything. I will not be able to wear your beautiful present. This is a sad birthday for me."
- Frog and Toad were sad for a while. Then Frog said, "Toad, here is what you must do. Tonight when you go to bed you must think some very **big** thoughts. Those big thoughts will make your head grow larger. In the morning your new hat may fit."
- 9 "What a good idea," said Toad.
- That night when Toad went to bed he thought the biggest thoughts that he could think. Toad thought about giant sunflowers. He thought

about tall oak trees. He thought about high mountains covered with snow. Then Toad fell asleep.

What are some other "big thoughts"?

- Frog came into Toad's house. He came in 11 quietly. Frog found the hat and took it to his house.
- Frog poured some water on the hat. He 12 put the hat in a warm place to dry. It began to shrink. That hat grew smaller and smaller.
- Frog went back to Toad's house. Toad was 13 still fast asleep. Frog put the hat back on the hook where he found it.

Why do you think Frog does this?

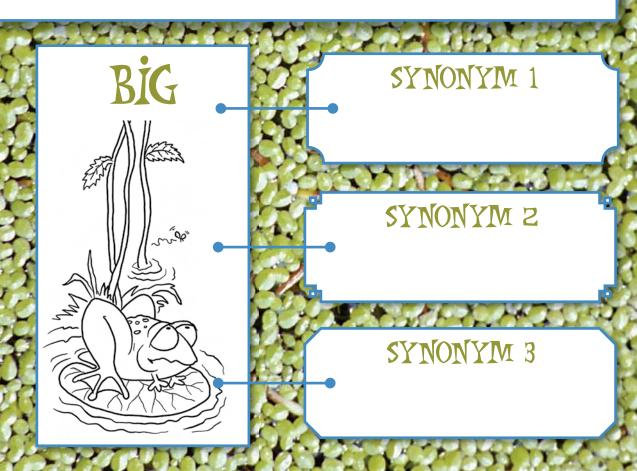
- When Toad woke up in the morning, he 14 put the hat on his head. It was just the right size.
- Toad ran to Frog's house. "Frog, Frog!" 15 he cried. "All those big thoughts have made my head much larger. Now I can wear your present!"
- Frog and Toad went for a walk. Toad did 16 not trip over a rock. He did not bump into a tree. He did not fall in a hole.
- It turned out to be a very pleasant day 17 after Toad's birthday.


Have you ever gotten a present that didn't fit or work for you? What did you do?

My Thoughts

Make Sense of Words When you come to a word you don't know, you can try to understand the meaning by:

- using picture clues.
- rereading the sentence and using the *context clues*. These are the other words in the sentence and the paragraph.
- breaking the word into parts. Sometimes you will find one or more words you know within a word.
- using the dictionary or asking an adult.
- 1. A *synonym* is a word that has the same or nearly the same meaning as another word. In this story, Frog tells Toad to go to bed and think **big** thoughts. The author uses three synonyms for **big**. Find them and record them below.





Understand by Seeing It Read through the events below. Then fill in the chart by writing each event in the correct order.
The hat fell down over Toad's eyes. Toad did not fall in a hole. The hat began to shrink. "Now I can wear your present!" Toad cried. Frog told Toad to think very big thoughts.
1.
2.

5.

3.

4.

	hat happened with Toad's hat. Then make up what appened the rest of the day. Tell the story in sequence.
_	
_	
(_	
<u> </u>	
_	